
WHAT WE LEARN IN RADE 2 MUSIC

ELEMENTS OF MUSIC: PITCH

I can

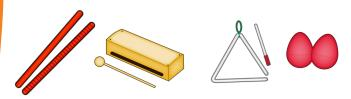
- show high, medium, low.
- show how melodies go up, down or same.
- sing, read and write songs that use these notes: m sl and drm.



ELEMENTS OF MUSIC: TIMBRE

I can

- use and identify speaking, whispering, calling, and singing voices; adult and children's voices.
- identify classroom instruments, body percussion.
- name and identify woodwind, brass, percussion, string families.



ELEMENTS OF MUSIC: EXPRESSION

I can identify and perform

- pp p mp mf f ff
- adagio, moderato, allegro, presto, prestissimo
- smooth, separated
- I can talk about the mood of music and how expression helps the listener to know what it's about.

CREATE

I can improvise, create and play

 rhythm patterns, melodies, new verses, and sound effects for stories and poems.

PERFORM

I can

• sing, move, and play instruments.

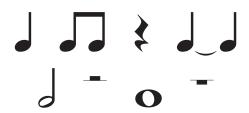
As an Audience I can

be a good listener.

ELEMENTS OF MUSIC: BEAT AND RHYTHM

I can

- move to show beats in groups of 2,3,4.
- tell when there's a beat or no beat.
- tell when sounds are held for more than one beat.
- read these rhythms:



ELEMENTS OF MUSIC: FORM

I can

- show phrase form and tell if the phrases are the same or different.
- identify these forms: AB, ABA, rondo.







VOCABULARY

high/low woods loud/quiet metals fast/slow shakes/scrapes smooth/separated drums beat solo

RESPOND

rhythm

I can

• tell or show with movement how music makes me feel.

CONNECT

I can

repeat

· listen to music and sing songs and tell about the places they're from.

